

## **FY2023 Q1 Performance highlights**

Increase of consolidated revenue +294M (+39%)

- **EU** (Italy and Turkey) Increase of rental income from Medical HAL (+36M)
- **V** Increase of income from treatment service from US. Rise Healthcare Group (+110M)
- **V** Acquisition of German company LeyLine GmbH (+162M)

Increase of operating loss from 178M to 308M (-130M)

Expenses related to the initial investment in setting up a new business in two overseas acquired subsidiaries (two

companies in the U.S. and Germany) (-127M)

Factor that contributed to recording of profit before tax : 767M

Gains on valuation differences of investment securities from investments towards startups (868M)

Foreign exchange gain from weaker Japanese yen (113M)



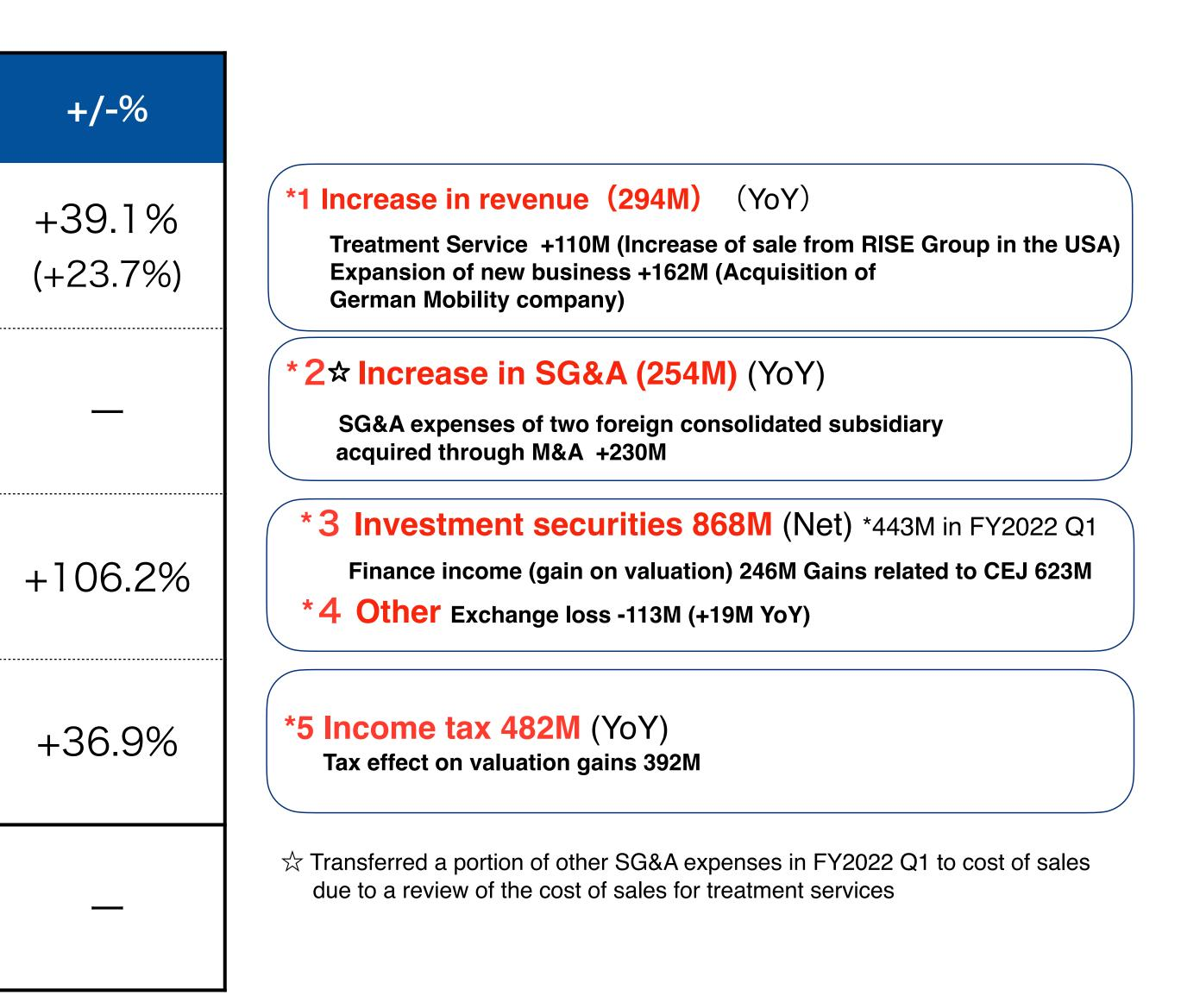


## Consolidated financial results (IFRS) Year-on-year comparison for the fiscal year ended March 31, 2023

#### (Unit: Millions of yen)

	FY2022 Q1	FY2023 Q1	+/-
Revenue (Gross profit)	751 ☆ (457)	1,045 (566)	+294 *1 (+108)
Operating profit	-178	-308	*2 -130
Profit before tax	372	*3 *4 767	+395
Profit attributable to owner of the parent	241	*5 330	+89
EBITDA	-88	-215	-127

\*EBITDA = Operating income + Depreciation and amortization ± Other income and expenses



CEYBERDYNE

### Business performance by type of business : Revenue/ Gross profit (margin)

### (Unit: Millions of yen)

		FY2022 Q1	FY2023 Q1	+/-	+/-%
Rental of product	Revenue ☆ Operating profit (Margin)	<b>388</b> 170 (44%)	<b>411</b> 196 (48%)	<b>+22</b> +26	+6% +15%
Treatment service	Revenue ☆ Operating profit (Margin)	286 -3 (-1%)	396 -131 (-33%)	+110 -129	+38% -
New business	Revenue ☆ Operating profit (Margin)	77 -30 (-39%)	239 -85 (-36%)	+162 -55	+210% -
R&D and head office expenses	Adjusted Amount	-316	-288	+28	
Total	<b>Revenue</b> Operating profit (Margin)	751 -178 (-24%)	1,045 -308 (-30%)	+294 -130	+39% -

- ☆ Operating income by business segment is the amount of profit/loss after deducting operating expenses from revenue by business segment.
- $\cancel{k} \cancel{k}$ RD expenses, head office expenses, etc. are adjustments of R&D expenses, head office administrative expenses, other income and expenses, etc.

Product rental: Rental income of the Group's products (including some sales)

• Treatment services: Income from treatment fees at the Group's treatment facilities (including some service fees at Robocare Centers)

• Development of new business areas: Revenue from sales in the Group's new business areas (Mobility subsidiary, Sleep Apps subsidiary, etc.)



## Rental revenue by each products

## Rental income Medical Lower Limb Type (overseas) +48M (+61%)

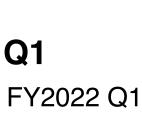
	Product classification	Japan	Outside Japan	Total
	HAL Lower Limb Type (Medical)	<b>83</b> +1% (82)	127 +61% (79)	<b>209</b> +30% (161)
For Hospitals (improving function)	HAL Lower Limb Type (Non-medical)	<b>37</b> (45)		<b>37</b> (45)
	HAL Single Joint Type	22 (27)	23 (21)	<b>45</b> (47)
Well-being	HAL Lumbar Type	25 (38)	<b>28</b> (26)	<b>53</b> (64)
Lobor Cupport	HAL Lumbar Type	<b>11</b> (18)	_	<b>]]</b> (18)
Labor Support	Mobile Robot (CL02 etc)	<b>21</b> (18)	_	<b>21</b> (18)
Medical Application Research	Photo-acoustic Imaging (Acoustic X)	<b>O</b> (0)	<b>19</b> (17)	<b>19</b> (17)
Other		8 (11)	6 (7)	<b>14</b> (18)
Total		<b>208</b> -13% (239)	<b>203</b> +35% (150)	<b>411</b> +6% (388)



#### (Unit: Millions of yen)

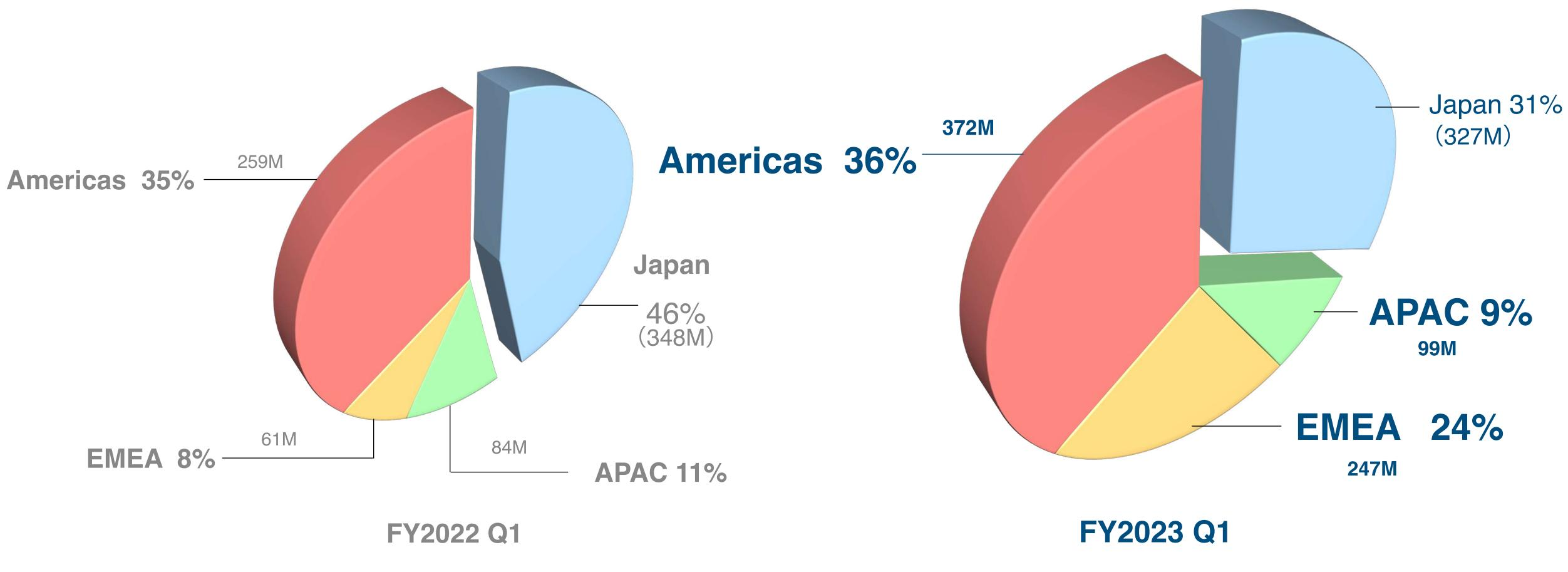
#### Number on the top row : FY2023 Q1

(Number in the brackets in the bottom row) : FY2022 Q1



## **Consolidated financial results (IFRS)** by geographical region

### Significant increase of oversea sale +314M (54% to 69% of total revenue)



Americas: North, Central and South America EMEA : Europe, the Middle East and Africa APAC : Asia-Pacific \* Revenue from Japan is stated separately







### Ref) Business performance by type of business and geographical region

### Significant increase of rental in EMEA, medical service (increase in USA) and new business (EMEA)

FY2023 Q1 (FY2022-Q1)	Japan	Americas	EMEA	APAC	Total
Rental of product	208 -13% (239)	28 +10% (25)	76 +89% (40)	99 +17% (84)	411 +6% (388)
Treatment service	43 <sub>+34%</sub> (32)	344 <sub>+47%</sub> (234)	9 -55% (20)	—	396 +38% (286)
New business	77 -1% (77)	-	162 (-)	-	239 <sub>+210%</sub> (77)
Total	327 <sub>-6%</sub> (348)	372 <sub>+44%</sub> (259)	247 <sub>+308%</sub> (61)	99 <sub>+17%</sub> (84)	1,045 + <sup>39%</sup> (751)

(Unit: Millions of yen)



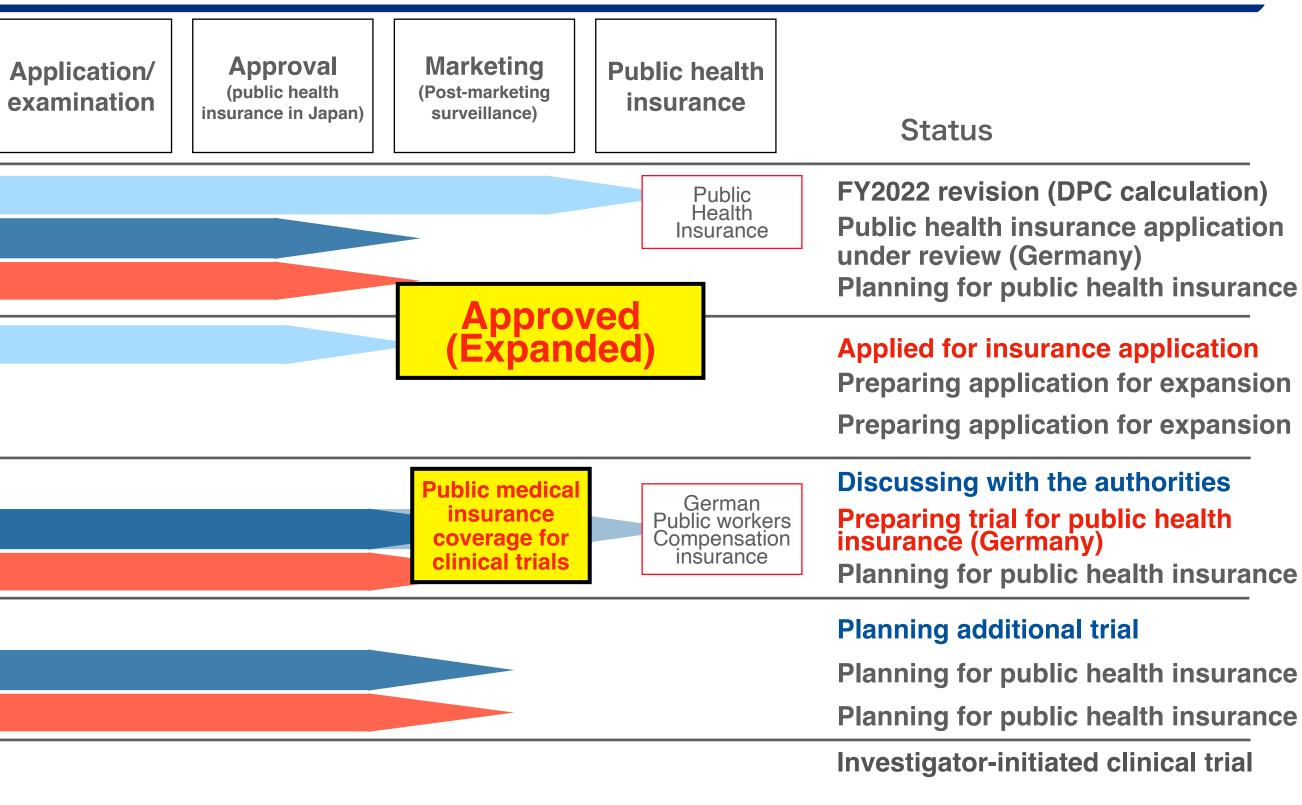
# Development pipeline (1)

## 1) Medical HAL (Lower Limb Type)

		[]		
Target disease	Product Development	Clinical Trial (Exploratory)	Clinical Trial (Validation)	6
Neuromuscular Disease (8 types of disease such as ALS)				
Spastic paraplegia (HAM etc.)				-
Spinal Cord Injury				
Stroke				
Cerebral Palsy				
Multiple Sclerosis				



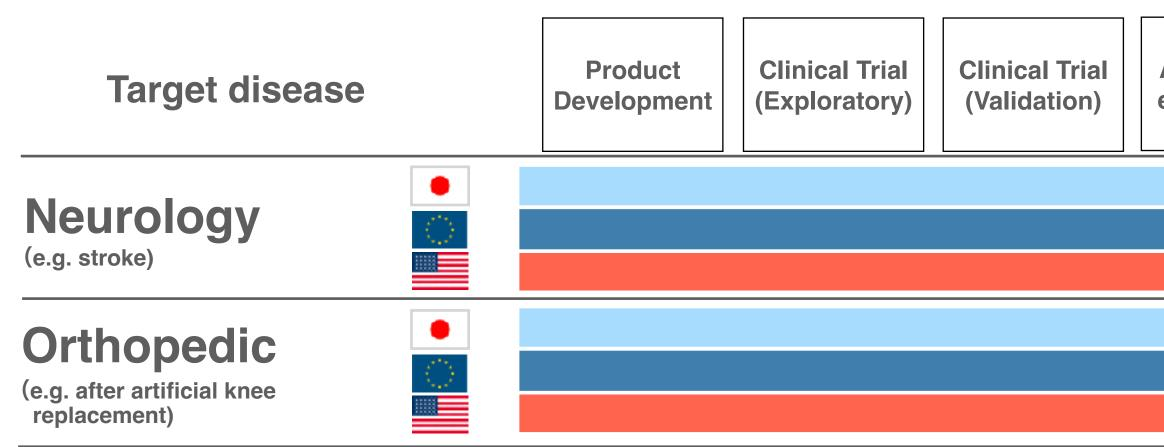
As of June 30, 2023



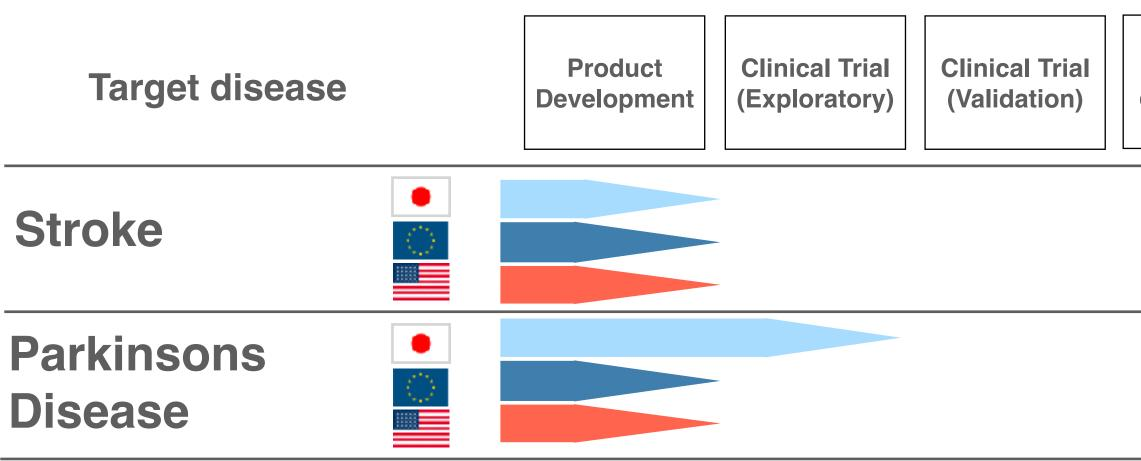
**Conducting pilot research** 

# Development pipeline (2)

# 2) Medical HAL (Single Joint Type)



# 3) Medical HAL (Lumbar Type)





				As of June 30, 202
Application/ examination	<b>Approval</b> (public health insurance in Japan)	Marketing (Post-marketing surveillance)	Public health insurance	Status
			Public Health Insurance	Additional equipment for increased physical ac Preparing for public health insurance Preparing for public health insurance
				Preparing for public health insurance Preparing for public health insurance Preparing for public health insurance

As of June 30, 2023

Application/ examination	<b>Approval</b> (public health insurance in Japan)	Marketing (Post-marketing surveillance)	Public health insurance	Status	
				Conducting pilot trial	

Preparing clinical trial

#### 23

#### octivity

# Status of approvals by diseases and countries (1)

# Significant progress of legislation process in all regions

### 1) Medical HAL (Lower Limb Type)

		Stroke	Spinal Cord Injury	Neuromuscular disease*
	Japan	(Following the discussion with the authorities, considering additional trials)	(Discussing application method with the authorities) *Approved for viral (HAM) and hereditary (spastic paraplegia) spinal cord disease.	Approved
	USA	Approved	Approved	Approved
	EU	Approved	Approved	Approved
EMEA	Saudi Arabia	Approved	Approved	Approved
	Turkey	Approved	Approved	Approved
	Malaysia	Approved	Approved	Approved
	Indonesia	Approved	Approved	Approved
	Thailand	Approved	Approved	Approved
APAC	Taiwan	(application in progress)	Approved	(application in progress)
	Singapore	Approved	Approved	Approved
	Australia	Approved	Approved	Approved

\*Spinal muscular atrophy, spinal and bulbar muscular atrophy, amyotrophic lateral sclerosis, Charcot-Marie-Tooth disease, distal muscular dystrophy, inclusion body myositis, congenital myopathy, muscular dystrophy

As of June 30, 2023



\_

# Status of approvals by diseases and countries (2)

# Steady progress in medical devices legislation of Single Joint Type


## 2) Medical HAL (Single Joint Type)

	Neurology (e.g. stroke)		Orthopedic (e.g. after artificial knee replacement)
	Japan	Certified*	Certified*
	USA	Approved	Approved
	EU	Approved	Approved
EMEA	Turkey	Approved	Approved
	Saudi Arabia	Approved	Approved
	Malaysia	Approved	Approved
	Indonesia	Approved	Approved
APAC	Thailand	Approved	Approved
	Taiwan	Approved	Approved
	Singapore	Approved	Approved
	Australia	Approved	Approved

\*As Japanese approval system separates "approvals" and "certified", the term "certified" was used for accurate description

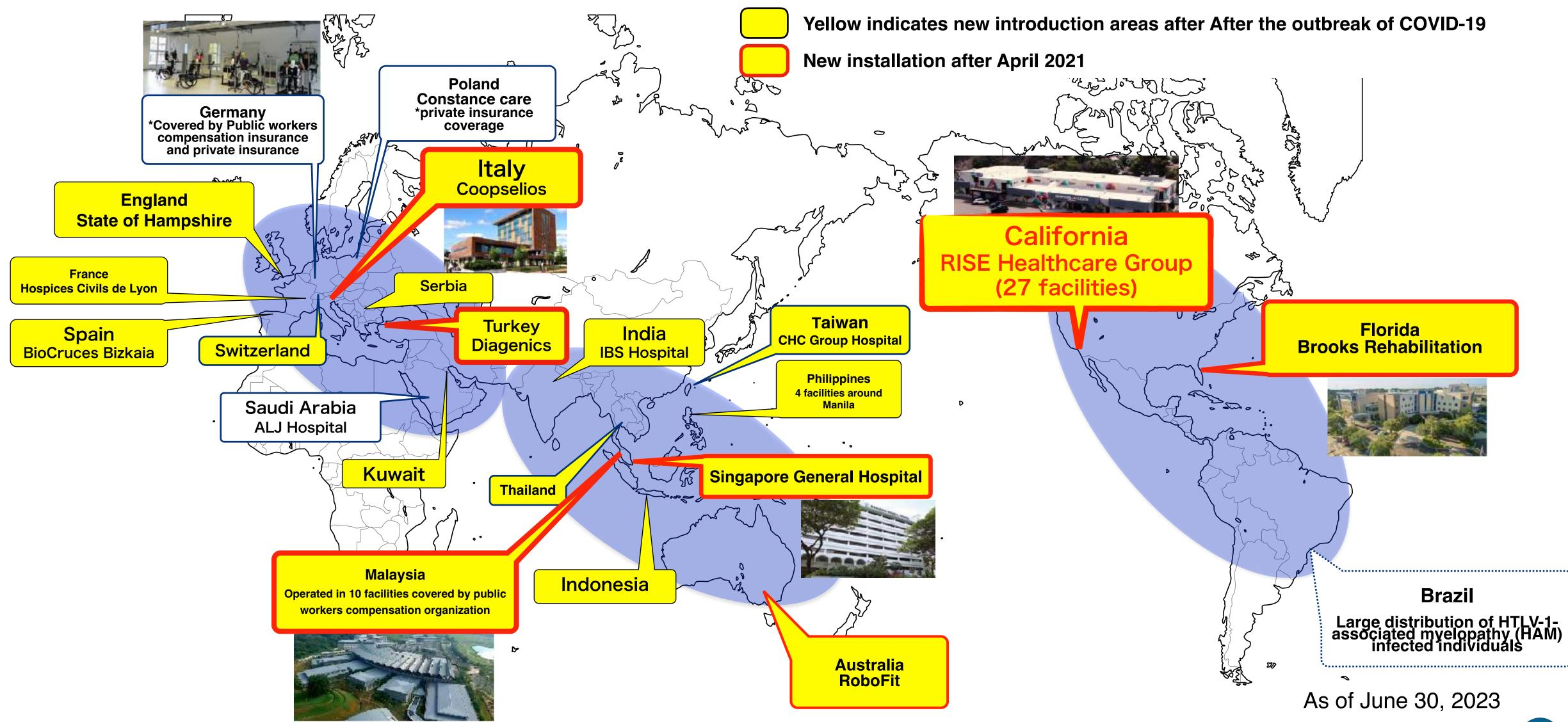
As of June 30, 2023

CYBERDYNE



# **Oversea expansion of HAL**

## Steady progress in US, EU and APAC after COVID







# Disclaimer

This presentation contains forward-looking statements concerning CYBERDYNE, Inc. and its Group's future plans, strategies and performance. Forward-looking statements contained in this presentation are based on information currently available and on certain assumption redeemed rational at the time of creation of this presentation. As such, due to various risks and uncertainties, the statements and assumption does not guarantee future performance, may be considered differently from alternative perspectives and may differ from the actual result.

Further, this presentation contains statements and information regarding corporate entities other than those belonging to the CYBERDYNE group, which have been complied from various publicly- available sources. CYBERDYNE does not verify nor guarantees accuracy and appropriateness of those information.

